
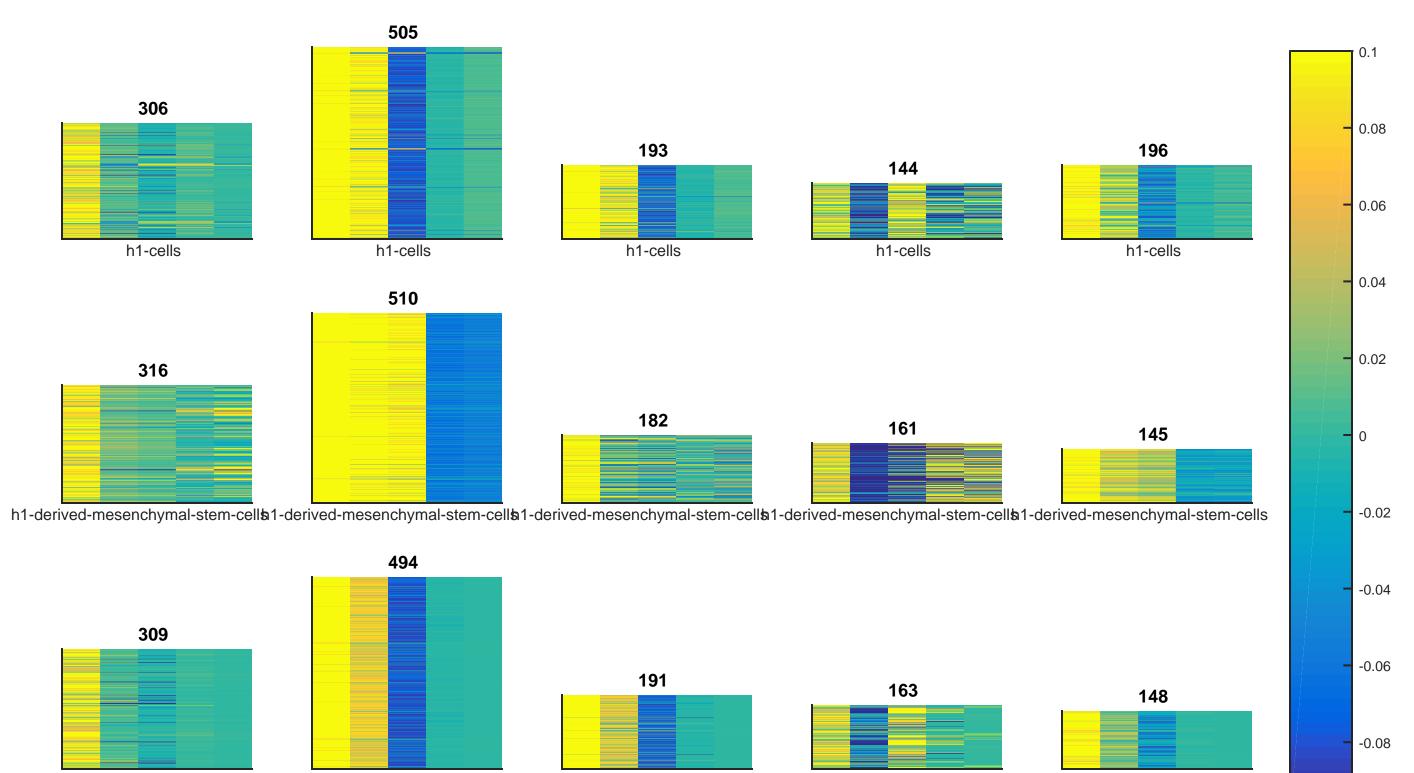
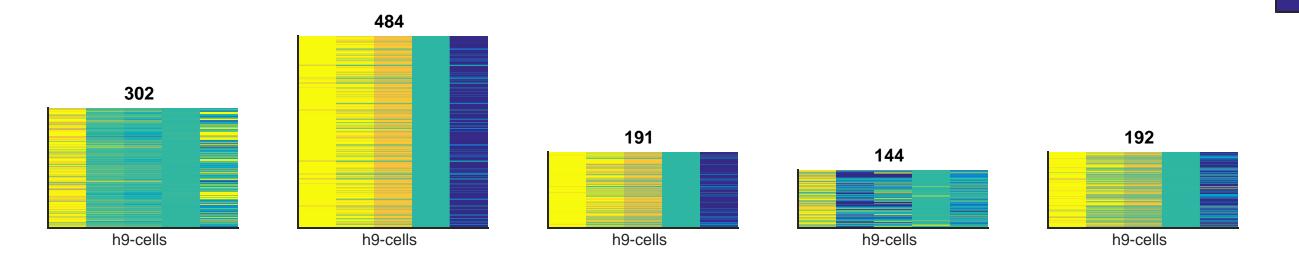
Plot of Arboretum output clusters for k=5 and random intitialization 1; Autismspectrumdisorderorschizophrenia.9



h1-bmp4-derived-trophoblast-culturbd-behls4-derived-trophoblast-cu



h1-derived-neuronal-progenitor-cultoriedere/led-neuronal-progenitor-cultoriedere/led-neuronal-progenitor-cultoriedere/led-neuronal-progenitor-cultoriedere/led-neuronal-progenitor-cultoriedere/led-neuronal-progenitor-cultoriedere/led-neuronal-progenitor-cultoriedere/led-neuronal-progenitor-cultoriedere/led-neuronal-progenitor-cultoriedere/led-neuronal-progenitor-cultoriedere/led-neuronal-progenitor-cultoriedere/led-neuronal-progenitor-cultoriedere/led-neuronal-progenitor-cultoriedere/led-neuronal-progenitor-cultoriedere/led-neuronal-progenitor-cultoriedere/led-neuronal-progenitor-cultoriedere/led-neuronal-progenitor-cultoriedere/led-neuronal-progenitor-cultoriedere/led-neuronal-progenitor-cultoriedere/led



-0.1